

# 



# Know what's below.

### T-MOBILE NORTHEAST LLC

### **SITE NUMBER: 7WDC468B**

## SITE NAME: WASHINGTON NATIONALS YOUTH BASEBALL ACADEMY T-MOBILE NSD CMP2 INSTALLATION, DESIGN 4SEC-67D69DB

NOTE TO GENERAL CONTRACTOR

NO WORK IS TO BE PERFORMED ON THIS SITE WITHOUT REVIEW OF THE APPROVED STRUCTURAL ANALYSIS. IF ANY DISCREPANCIES ARE FOUND THE GENERAL CONTRACTOR SHALL NOTIFY ENGINEER IN WRITING. AT NO TIME WILL ANY ADDITIONAL ANTENNAS BE INSTALLED WITHOUT WRITTEN CONSENT FROM TOWER ENGINEER

SITE INFORMATION

SCOPE OF WORK:

(8) PROPOSED ANTENNAS (4) PROPOSED RRUS

(4) PROPOSED 6X12 HYBRID CABLES (1) PROPOSED LMR-400 COAX CABLE

(1) PROPOSED MICROWAVE DISH

(4) PROPOSED ANTENNA SECTOR FRAMES

(1) PROPOSED CONCRETE PAD

(1) PROPOSED METER

(1) PROPOSED AUTOMATIC TRANSFER SWITCH

(1) PROPOSED GENERATOR (1) PROPOSED DISCONNECT

(1) PROPOSED 6102 EQUIPMENT CABINET

(1) PROPOSED PPC CABINET

(1) PROPOSED LIGHT POLE (BY OTHERS)

(8) PROPOSED GROUND BARS

PROJECT DESIGN: T-MOBILE NEW CONSTRUCTION

4SEC-67D69DB (AS IDENTIFIED ON RFDS)

SITE ID NUMBER: 7WDC468B

911 SITE ADDRESS: 3675 ELY PLACE, SE WASHINGTON, DC 20019

38° 52' 58.98" (NAD83)

LATITUDE: LONGTITUDE: -76° 57' 14.62" (NAD83)

JURISDICTION: DISTRICT OF COLUMBIA RA1 - COMMERCIAL

**ZONING**:

TAX ACCOUNT NUMBER: 5438-0000-0801

PARCEL AREA: 8.72± ACRES PARCEL OWNER:

UNITED STATES OF AMERICA ADDRESS: 51 N STREET NE,

WASHINGTON DC 20002

**GROUND ELEVATION:** 108'± (AMSL)

STRUCTURE TYPE: LIGHT POLE

STRUCTURE HEIGHT: 71'-6" (AGL) (TOP OF STADIUM LIGHT MOUNTING)

> 81'-6" (AGL) (TOP OF PROPOSED LIGHT POLE) 85'-0" (AGL) (TOP OF T-MOBILE ANTENNAS)

#### PROJECT TEAM

T-MOBILE NORTHEAST LLC APPLICANT:

12050 BALTIMORE AVENUE BELTSVILLE, MD 20705

OFFICE: (240) 264-8600 FAX: (240) 264-8610

PROJECT MANAGEMENT FIRM: NETWORK BUILDING + CONSULTING, LLC.

6095 MARSHALEE DRIVE, SUITE 300

ELKRIDGE, MD 21075

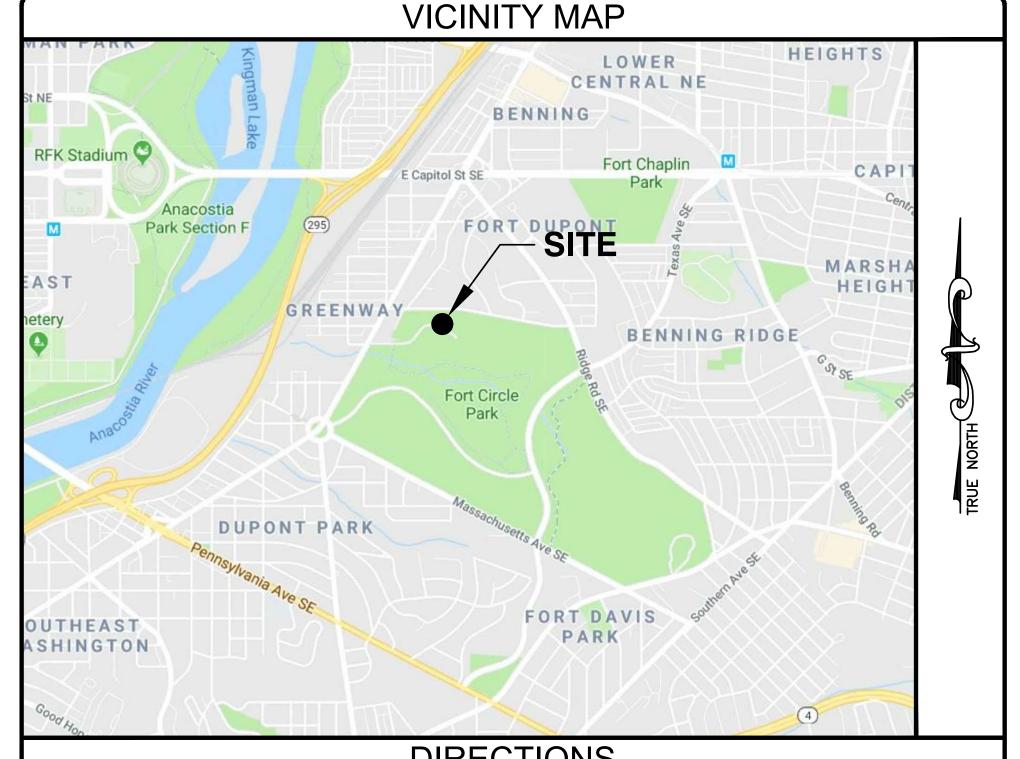
(410) 712-7092

**ENGINEERING FIRM:** NETWORK BUILDING + CONSULTING, LLC.

6095 MARSHALEE DRIVE, SUITE 300

ELKRIDGE, MD 21075 (410) 712-7092

3675 ELY PLACE, SE WASHINGTON, DC 20019 DISTRICT OF COLUMBIA



#### **DIRECTIONS**

12050 BALTIMORE AVENUE, BELTSVILLE, MD 20705. HEAD SOUTHEAST TOWARD US-1 S/BALTIMORE AVE. TURN RIGHT ONTO US-1 S/BALTIMORE AVE. TURN LEFT ONTO POWDER MILL RD. TURN RIGHT ONTO MD-201 S. MD-201 S TURNS SLIGHTLY LEFT AND BECOMES MD-201. CONTINUE ONTO STATE HWY 295. TAKE THE PENNSYLVANIA AVENUE E EXIT. MERGE ONTO PENNSYLVANIA AVE SE. USE THE LEFT 2 LANES TO TURN LEFT ONTO MINNESOTA AVE SE. TURN RIGHT. RESTRICTED USAGE ROAD. DESTINATION WILL BE ON THE LEFT.

#### CODE COMPLIANCE

ALL WORK AND MATERIALS SHALL BE PERFORMED AND INSTALLED IN ACCORDANCE WITH THE CURRENT EDITIONS OF THE FOLLOWING CODES AS ADOPTED BY THE LOCAL GOVERNING AUTHORITIES. NOTHING IN THESE PLANS IS TO BE CONSTRUED TO PERMIT WORK NOT CONFORMING TO THE LATEST EDITIONS OF THE FOLLOWING CODES.

- 2013 DISTRICT OF COLUMBIA BUILDING CODE
- 2011 NATIONAL ELECTRICAL CODE
- 2015 NFPA 101, LIFE SAFETY CODE
- 2012 DISTRICT OF COLUMBIA FIRE CODE
- AMERICAN CONCRETE INSTITUTE
- AMERICAN INSTITUTE OF STEEL CONSTRUCTION
- ANSI/TIA-222-G
- TIA 607
- INSTITUTE FOR ELECTRICAL & ELECTRONICS **ENGINEER 81**
- IEEE C2 NATIONAL ELECTRIC SAFETY CODE LATEST
- **TELECORDIA GR-1275**
- MANUAL OF STEEL CONSTRUCTION 13TH EDITION ANSI/T 311

# DRAWING INDEX

T-1	TITLE SHEET
SP-1	SITE PLAN
C-1	COMPOUND PLAN
C-2	ELEVATION
A-1	ANTENNA PLAN

#### DO NOT SCALE DRAWINGS

THESE DRAWINGS ARE FORMATTED TO BE FULL-SIZE AT 22"X34" CONTRACTOR SHALL VERIFY ALL PLANS AND EXISTING DIMENSIONS AND CONDITIONS ON THE JOB SITE AND SHALL IMMEDIATELY NOTIFY THE DESIGNER / ENGINEER IN WRITING OF ANY DISCREPANCIES BEFORE PROCEEDING WITH THE WORK OR MATERIAL ORDERS OR BE RESPONSIBLE FOR THE SAME. CONTRACTOR SHALL USE BEST MANAGEMENT PRACTICE TO PREVENT STORM WATER POLLUTION DURING CONSTRUCTION.

STRUCTURAL PLANS CERTIFIED AS PROVIDED IN SECTION 106.1.4.1 OF THE D.C. CONSTRUCTION CODES.

## APPROVAL BLOCK

		APPROVED	APPROVED AS NOTED	DISAPPROVED/ REVISE
PROPERTY OWNER	DATE			
SITE ACQUISITION	DATE			
CONSTRUCTION MANAGER	DATE			
ZONING	DATE			
RF ENGINEER	DATE			

T-MOBILE NORTHEAST LLC 12050 BALTIMORE AVENUE BELTSVILLE, MD 20705 OFFICE: (240) 264-8600

TOTALLY COMMITTED


FAX: (240) 264-8610

NB+C ENGINEERING SERVICES, LLC.

7WDC468B WASHINGTON NATIONALS YOUTH BASEBALL ACADEMY 3675 ELY PLACE, SE WASHINGTON, DC 20019 DISTRICT OF COLUMBIA

		REVISIONS				
3D						
DESIGN RECORD						
<u>I</u> BN						
DES	2	04/23/19	REVISED PER COMMENTS	J		
	1	02/28/19	REVISED PER COMMENTS	JI		
	0	10/10/18	ZONING DRAWINGS	JI		
	REV	DATE	DESCRIPTION	Е		

STRUCTURAL PLANS CERIFIED AS PROVIDED IN SECTION 106.1.4.1 OF THE D.C. CONSTRUCTION CODE

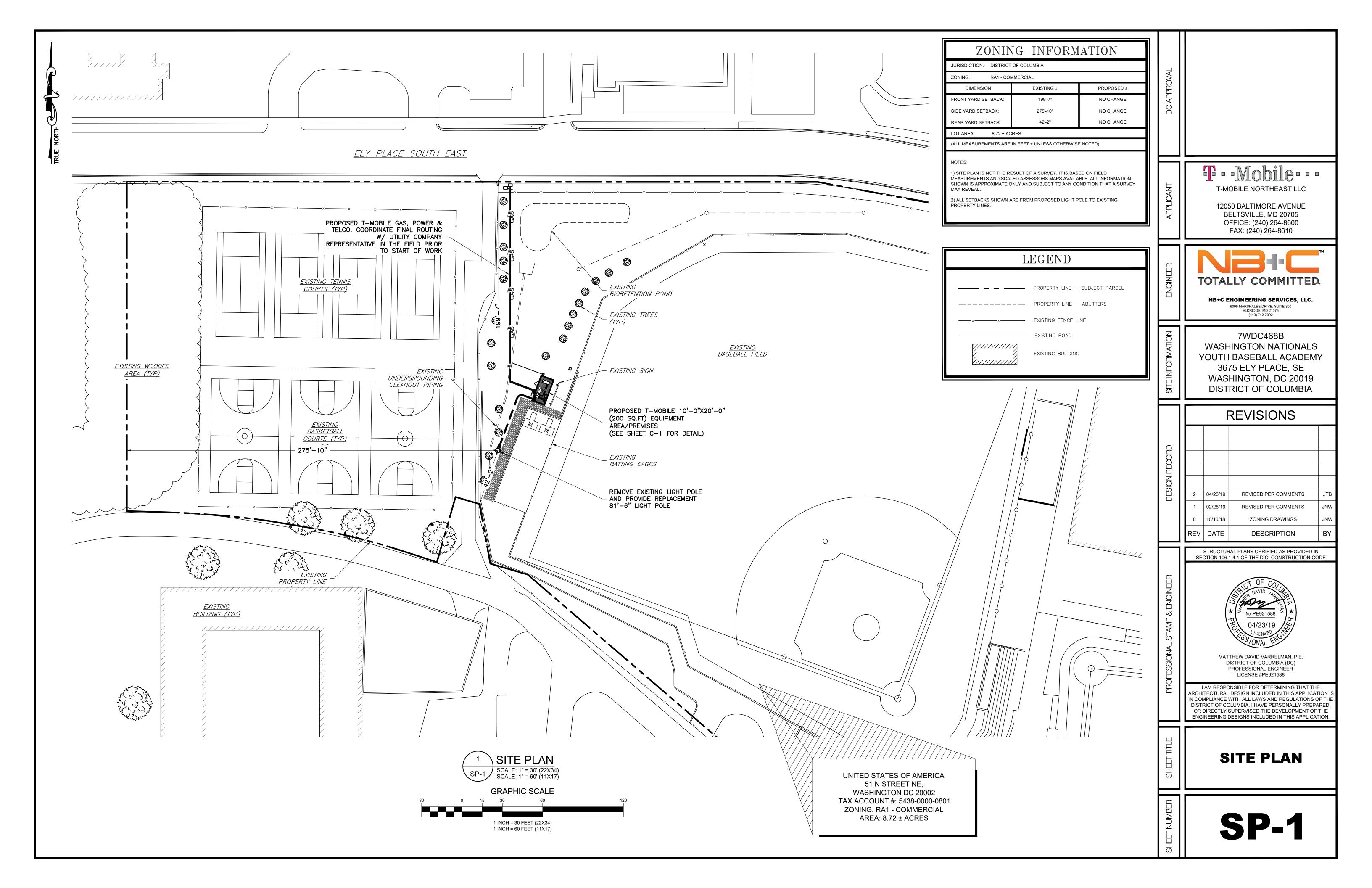


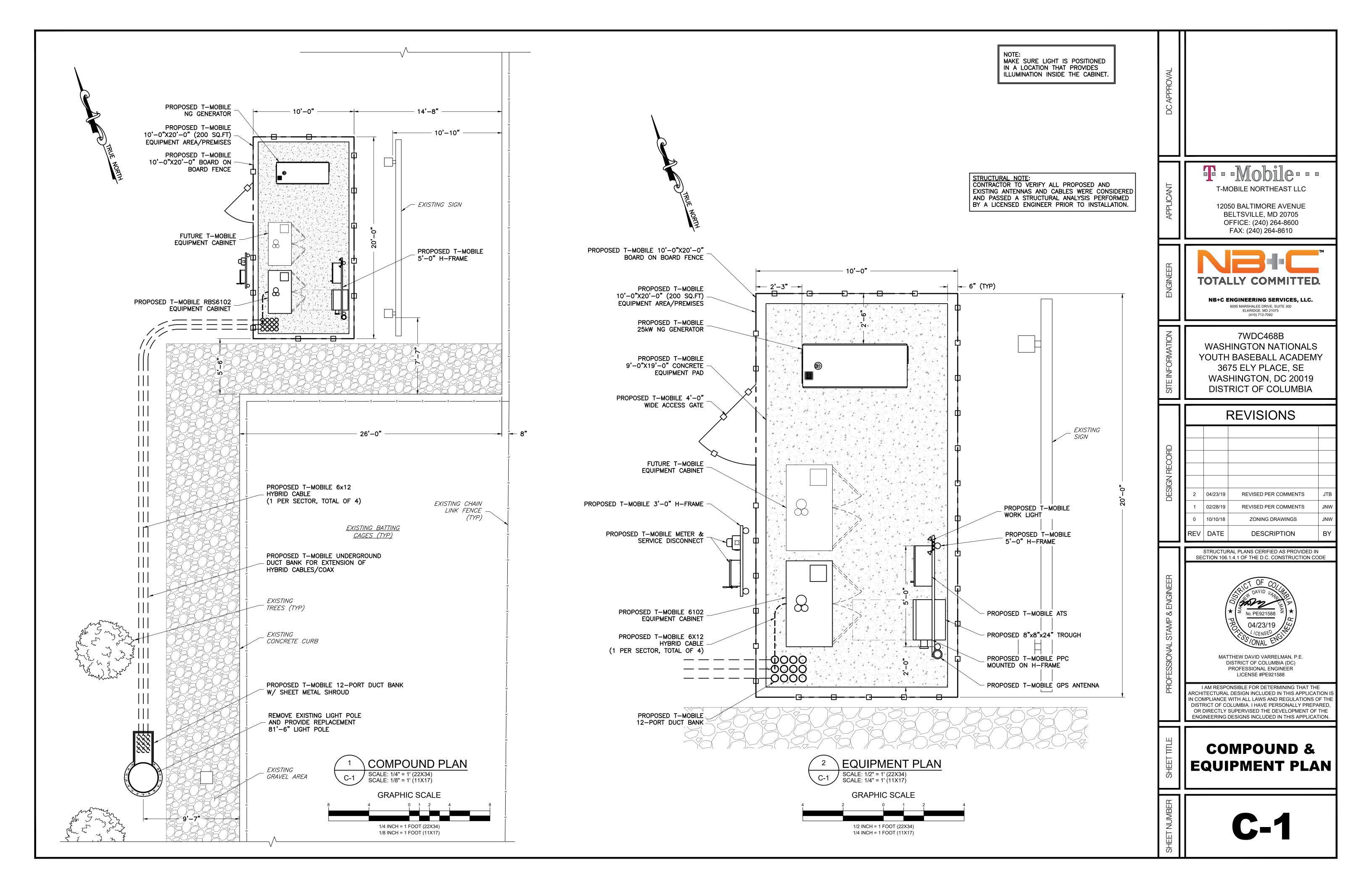
MATTHEW DAVID VARRELMAN, P.E. DISTRICT OF COLUMBIA (DC) PROFESSIONAL ENGINEER LICENSE #PE921588

I AM RESPONSIBLE FOR DETERMINING THAT TH ARCHITECTURAL DESIGN INCLUDED IN THIS APPLICATION I IN COMPLIANCE WITH ALL LAWS AND REGULATIONS OF THE DISTRICT OF COLUMBIA. I HAVE PERSONALLY PREPARED, OR DIRECTLY SUPERVISED THE DEVELOPMENT OF THE ENGINEERING DESIGNS INCLUDED IN THIS APPLICATION

TITLE SHEET

Board of Zoning Adju





MAKE SURE LIGHT IS POSITIONED IN A LOCATION THAT PROVIDES DC APPROVAL ILLUMINATION INSIDE THE CABINET. PROPOSED T-MOBILE RRUS (1 PER SECTOR, TOTAL OF 4) PROPOSED T-MOBILE ANTENNAS
(2 PER SECTOR, TOTAL OF 8) TOP OF PROPOSED T-MOBILE ANTENNAS ELEV.=85'-0"± AGL TOP OF PROPOSED LIGHT POLE ELEV.=81'-6"± AGL T · · Mobile · · · PROPOSED T-MOBILE ANTENNA RAD CENTER ELEV.=81'-0"± AGL STRUCTURAL NOTE:
CONTRACTOR TO VERIFY ALL PROPOSED AND
EXISTING ANTENNAS AND CABLES WERE CONSIDERED T-MOBILE NORTHEAST LLC PROPOSED T-MOBILE 12050 BALTIMORE AVENUE AND PASSED A STRUCTURAL ANALYSIS PERFORMED MICROWAVE DISH BELTSVILLE, MD 20705 BY A LICENSED ENGINEER PRIOR TO INSTALLATION. PROPOSED LOW PROFILE
- SQUARE PLATFORM WITH
NEW HANDRAIL KIT OFFICE: (240) 264-8600 FAX: (240) 264-8610 PROPOSED STADIUM LIGHT MOUNTING HEIGHT ELEV.=71'-6"± AGL TOTALLY COMMITTED. NB+C ENGINEERING SERVICES, LLC. 6095 MARSHALEE DRIVE, SUITE 300 ELKRIDGE, MD 21075 (410) 712-7092 PROPOSED STADIUM LIGHTS (TYP) 7WDC468B WASHINGTON NATIONALS YOUTH BASEBALL ACADEMY 3675 ELY PLACE, SE WASHINGTON, DC 20019 DISTRICT OF COLUMBIA **REVISIONS** REVISED PER COMMENTS 04/23/19 REVISED PER COMMENTS 0 10/10/18 ZONING DRAWINGS DESCRIPTION REV DATE STRUCTURAL PLANS CERIFIED AS PROVIDED IN SECTION 106.1.4.1 OF THE D.C. CONSTRUCTION CODE No. PE921588 04/23/19 PROPOSED T-MOBILE H-FRAME MATTHEW DAVID VARRELMAN, P.E. DISTRICT OF COLUMBIA (DC) PROPOSED T-MOBILE 6102 PROFESSIONAL ENGINEER EQUIPMENT CABINET LICENSE #PE921588 REMOVE EXISTING LIGHT POLE PROPOSED T-MOBILE 10'-0"X20'-0" - AND PROVIDE REPLACEMENT - BOARD ON BOARD FENCE I AM RESPONSIBLE FOR DETERMINING THAT THE 81'-6" LIGHT POLE PROPOSED T-MOBILE ARCHITECTURAL DESIGN INCLUDED IN THIS APPLICATION IS EXISTING SIGN -DUCT BANK W/ SHEET IN COMPLIANCE WITH ALL LAWS AND REGULATIONS OF THE DISTRICT OF COLUMBIA. I HAVE PERSONALLY PREPARED, METAL SHROUD (TYP) OR DIRECTLY SUPERVISED THE DEVELOPMENT OF THE ENGINEERING DESIGNS INCLUDED IN THIS APPLICATION. PROPOSED T-MOBILE 12-PORT DUCT BANK PROPOSED T-MOBILE TREES (TYP) NG GENERATOR **ELEVATION ELEVATION** PROPOSED T-MOBILE 6x12 SCALE: 3/16" = 1' (22X34) SCALE: 3/32" = 1' (11X17) HYBRID CABLE (1 PER SECTOR, TOTAL OF 4) **GRAPHIC SCALE** 3/16 INCH = 1 FOOT (22X34) 3/32 INCH = 1 FOOT (11X17)

STRUCTURAL NOTE:
CONTRACTOR TO VERIFY ALL PROPOSED AND EXISTING ANTENNAS AND CABLES WERE CONSIDERED PROPOSED T-MOBILE AND PASSED A STRUCTURAL ANALYSIS PERFORMED BY A LICENSED ENGINEER PRIOR TO INSTALLATION. T-MOBILE NORTHEAST LLC MICROWAVE DISH 12050 BALTIMORE AVENUE PROPOSED T-MOBILE RRUS
(1 PER SECTOR, TOTAL OF 4) BELTSVILLE, MD 20705 OFFICE: (240) 264-8600 FAX: (240) 264-8610 A-3TOTALLY COMMITTED. A-2 NB+C ENGINEERING SERVICES, LLC. PROPOSED T-MOBILE 6'-0"
TALL ANTENNAS (1 PER SECTOR, TOTAL OF 4) 6095 MARSHALEE DRIVE, SUITE 300 ELKRIDGE, MD 21075 (410) 712-7092 7WDC468B WASHINGTON NATIONALS YOUTH BASEBALL ACADEMY 3675 ELY PLACE, SE WASHINGTON, DC 20019 DISTRICT OF COLUMBIA REVISIONS D-4 B-3PROPOSED LOW PROFILE SQUARE PLATFORM WITH NEW HANDRAIL KIT REVISED PER COMMENTS REVISED PER COMMENTS ZONING DRAWINGS DESCRIPTION D-3 STRUCTURAL PLANS CERIFIED AS PROVIDED IN SECTION 106.1.4.1 OF THE D.C. CONSTRUCTION CODE MATTHEW DAVID VARRELMAN, P.E. DISTRICT OF COLUMBIA (DC) PROFESSIONAL ENGINEER LICENSE #PE921588 I AM RESPONSIBLE FOR DETERMINING THAT TH ARCHITECTURAL DESIGN INCLUDED IN THIS APPLICATION I IN COMPLIANCE WITH ALL LAWS AND REGULATIONS OF TH DISTRICT OF COLUMBIA. I HAVE PERSONALLY PREPARED, OR DIRECTLY SUPERVISED THE DEVELOPMENT OF THE ENGINEERING DESIGNS INCLUDED IN THIS APPLICATION. C-3 **ANTENNA PLAN** PROPOSED T-MOBILE 8'-0"
TALL ANTENNAS (1 PER SECTOR, TOTAL OF 4) APPROX TRUE NORTH PROPOSED ANTENNA ORIENTATION PLAN